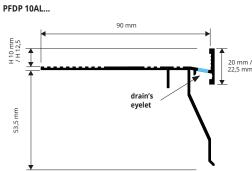
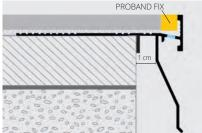
PROTERRACE **DRAIN FDP**

VARNISHED/COATED ALUMINIUM



EXAMPLES AND INSTRUCTIONS FOR LAYING METHODS



1. Choose PROTERRACE DRAIN FDP according to the tile thickness and desired colour. 2. Fix the external corners to the screed with nails taking care to separate them at least 1 cm from it. 3. Cut "PROTERRACE DRAIN FDP" to the desired length. Lay the profile and fix it with nails. Connect it with the corners using the junctions. 4. Apply the desired waterproofing system. 5. Lay the tiles, leaving about 5 mm between tiles and profile. 6. Seal the space between tiles and profile with **PROBAND FIX (P.186)**.

HOW TO REQUEST SEASIDE TREATMENT

When placing your order please add S to the article's number Example: PFDP 10ALGF (seaside) = *PFDP 10ALGFS*



VARNISHED/COATED ALUMINIUM bar length 2,7 lm - pack. 5 Pcs - 13,5 lm

Article	ŀ	l mm						
PFDP 10AL		10						
PFDP 125AL		12,5						
		TEVEE	~	-	~	-	-	


Available in the colours: BF - GF - A - TF (EF - C - B - G - T - E on demand)The code of the selected colour must be added to the article code. E.g.: PFDP 10 AL... (white) PFDP 10 ALB.

EMBOSSED COLOURS

environments.

BF - White (9010)	GF - Grey (7038)	A - Anthracite grey (no RAL)	TF - Dark brown (8019)

COLOURS ON DEMAND





EXTERNAL CORNERS - pack. 10 Pcs

PROTERRACE DRAIN FDP is an edging profile in varnished aluminium designed to protect the edges of the tiles

laid on terraces and balconies and to allow a correct water discharge. The profile is equipped with a punched flange that ensures its fixing to the support. The profile is also provided with holes that allow the discharge of the water filtered between the profile and tiles. To reach a right connection between profile and the waterproofing system it's needed to use PROBAND 150 with PROBAND KOLL/AB. The product is also available on request with a SPECIAL SEASIDE PRE-TREATMENT which increases its resistance to corrosion when installed at sea front

Article	
AEPFDP 10AL/10	
AEPFDP 125AL/10	
INTERNAL CORNERS - pack.	10 Pcs
Article	
AIPFDP 10AL/10	
AIPFDP 125AL/10	
JOINTS - pack. 1 Pc upper +	1 Pc lower
Article	Hmm
GINFDPAL/1	10/125
Choose the desired height a E.g.: 10 mm joint with finish	
DRAIN EYELET	GINFDP 10/125AL/1





AEPFDP 10/125AL..

AIPFDP 10/125AL..



166