

PROPLATE FIX is a range of flat joint-cover profiles to cover structural movements (contraction due to flexural or compressive stress) of two different load-bearing structures.

PROPLATE FIX made in silver anodized aluminum is recommended for environments with intense pedestrian and vehicular traffic. Available upon request with stainless steel fixing clips (5 Pcs. for vertical/façade use 10 Pcs. for horizontal/floor use); corner profiles are also available.

FLAT AND ANGLE PROFILE IN ALUMINIUM

JOINTS

PROPLATE FIX



FLAT PROFILE - SILVER ANOD. ALUMINIUM bar length 2,7 lm - pack. 20 Pcs - 54 lm

Article	Lmm	€/lm	€/Pc
PETFXPAA 50	50		
PETFXPAA 70	70		



ANGLE PROFILE - SILVER ANOD, ALUMINIUM bar length 2,7 lm - pack. 20 Pcs - 54 lm

Article	H x L mm	€/lm	€/Pc	
PETFXAA 50	22 x 50			*
PETFXAA 70	24 x 70			

PRODUCT SUPPLIED NOT ASSEMBLED

EXAMPLES AND INSTRUCTIONS FOR LAYING METHODS

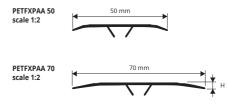
Article	H mm	€/Pc	€/Pack.
CPFXAC 40/10		40	

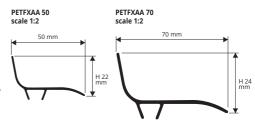
COLOURS

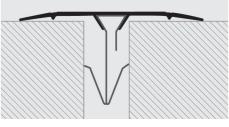
FLAT PI har lengt

AA - Anodized silver alum.

1. Choose the profile in the required width and material. 2. Insert the fixing clips into the relative groove, one every 50/75 cm (5 Pcs. for wall applications - 10 Pcs. for floor applications). 3. Insert/Lay the PROPLATE FIX in the existing void, applying uniform pressure or using a plastic hammer, thereby creating a perfect joint cover. The same method is used for laying the corner profile.







PROPLATE FIX

FLAT AND ANGLE PROFILE IN VINYL RESIN (PVC)



ROFIL	E - VINYL	RESIN	(PVC)	
h 2,7	Im - pack.	20 Pcs	- 54 lm	

pacia and a second second				
Article	9	Lmm	€/lm	
PETFXP 50-0	1	50		

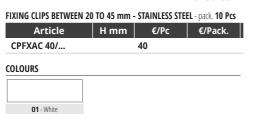
ANGLE PROFILE - VINYL RESIN (PVC) bar length 2,7 Im - pack. 20 Pcs - 54 Im			
Article	H x L mm	€/lm	

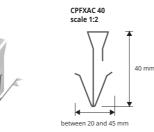
0 . 1		C /1	
NGLE PROFILE - VINYI Ir length 2,7 lm - pack. 2	. ,		

bar length 2,7 lm - pack. 20 Pcs - 54 lm				
Article	H x L mm	€/Im		
PETFX 50-01	22 x 50			

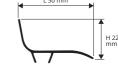
PRODUCT SUPPLIED NOT ASSEMBLED

€/Pc

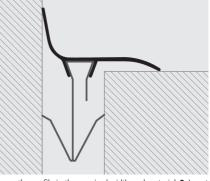




50 mi PETFXP 50-01 **PETFX 50-01** L 50 mm



EXAMPLES AND INSTRUCTIONS FOR LAYING METHODS



1. Choose the profile in the required width and material. 2. Insert the fixing clips into the relative groove (5 Pcs. for wall applications -10 Pcs. for floor applications). 3. Insert/Lay the PROPLATE FIX in the existing void, applying uniform pressure or using a plastic hammer, thereby creating a perfect joint cover. The same method is used for laying the corner profile.



S

scale 1:2

scale 1:2

€/Pc

PROPLATE FIX is a range of flat joint-cover profiles to cover structural movements (contraction due to flexural or compressive stress) of two different load-bearing structures. **PROPLATE FIX** made in rigid PVC is recommended for walls and facades and for ceilings. Available upon request with stainless steel fixing clips (5 Pcs. for vertical/façade use 10 Pcs. for horizontal/floor use); corner profiles are also available.

★ = Production on demand with minimum quantity of 100 pcs. Production delay 4/5 weeks. Price to be agreed Prices are referred to whole packs, 10% increase for minimum orders of 10 Pcs, 20% increase for orders of less than 10 Pcs.