PROPLATE 80 ALZ

KNURLED ANODIZED SILVER ALUMINIUM



ANODIZED SILVER ALUMINIUM thermo packed bar length 2,7 lm - pack. 20 Pcs - 54 lm (PETAA 80Z - 40,5 lm)

bar lengar 2,7 mil pack 20 1 cs 34 mil (121781 002 40,5 mil)						
Article	Width mm					
PETAA 80ZA (adhesive)	80					
PETAA 80Z	80					

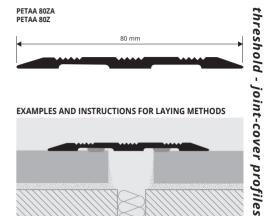
COLOURS



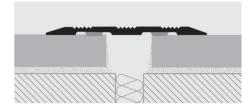
and/or resin floors.



Punched version available on demand.



EXAMPLES AND INSTRUCTIONS FOR LAYING METHODS



1. Choose "PROPLATE 80ALZ" model with or without sticker and cut it to the required length.

Adhesive version

2. Degrease, wash and clean accurately the solid floor. 3. Remove Degrease, wash and clean accurately the solid floor.
 Remove the protective label from the sticker (sticker model).
 Rest the square pressing evenly without hammering.
 Punched version
 Perforate on one side and insert the nogs in the holes.
 Fix and

screw the square equipped with flared head screws suitable to the holes made.

PROCOVER 14PT is a small aluminium joint cover / threshold cover square. It is used to finish technically floors laid at the same level in ceramic tiles/ ceramics ceramics / wood. It covers eventual laying flaws and guarantees that the floors which are underneath expand enough. In Gold-Silk anodized Aluminium and Bronze with sticker.

PROCOVER 14PT

ANODIZED SILVER, GOLD AND BRONZE ALUMINIUM



ANODIZED ALUMINIUM WITH ADHESIVE thermo packed

par length 2,7 lm - pack. 40 PCS - 108 lm						
	Article	Width mm				
	PCRAA 14PTA	14				
	PCRAO 14PTA	14			*	
	PCRAB 14PTA	14			*	

COLOURS

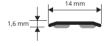




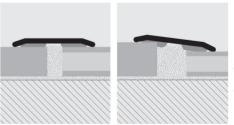
AVAILABLE MINIMUM QUANTITY 100 PCS by color and height



PCRAA 14PTA PCRAO 14PTA PCRAB 14PTA



EXAMPLES AND INSTRUCTIONS FOR LAYING METHODS



1. Choose the superficial finish of "PROCOVER 14PT" and cut it to the required lenght. 2. Degrease, wash and clean accurately the solid floor. **3.** Remove the protective label from the sticker. **4.** Lay the square pressing evenly without hammering.