


PROMOQUETTE GIN is a profile in anodized aluminium with tap-down edge for edging or joining floors in carpeting, PVC, linoleum, ceramic tiles/wood, etc. Two versions are available: punched for laying under tension and then permanently fixed with screws/nails or the adhesive version for laying with glue and which can be taken up if required. **PROMOQUETTE GIN** guarantees an impeccable finish and offers the dual function of both joining and of covering any flawed edges of the floors. It speeds up laying time and the result is attractive.



ANODIZED GOLD. SILVER AND BRONZE ALUMINIUM ADHESIVE no packed - bar length 2,7 lm - pack 20 Pcs - 54 lm

thermo packed barrengar 2,7 m pack. 20163 34 m					
	Article	Hmm	€/lm	€/Pc	
	PMGAA 813A	8/13			
	PMGAO 813A	8/13			
	PMGAB 813A	8/13			
	PMGAT 813A	8/13			*
	PMGCH 813A	8/13			*
	PMGSB 813A	8/13			*

Available in the colours: AO - AA - AB (AT, CH and SB available on demand with a minimum quantity order of 100 pcs). The code of the selected colour must be added to the article code. E.g.: PMG... 813F (chosen colour anodized gold alum.) PMGAO 813F



ANODIZED GOLD. SILVER AND BRONZE ALUMINIUM PUNCHED mo packed - bar length 2.7 lm - pack. 20 Pcs - 54 lm

	thermo packed - bar lengur 2,7 m - pack. 20 r c3 - 54 m					
	Article	Hmm	€/lm	€/Pc		
	PMGAA 813F	8/13				
	PMGAO 813F	8/13				
	PMGAB 813F	8/13				
•	PMGAT 813F	8/13			*	
•	PMGCH 813F	8/13			*	
•	PMGSB 813F	8/13			*	

COLOURS

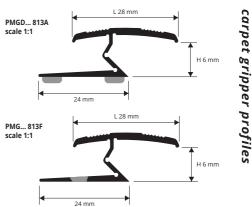
AA - Anodized silver alum.	AO - Anodized gold alum.	AB - Anodized bronze alum.			
ON DEMAND MINIMUM 100 PCS by color and height					

AT - Anodized titanium alum. CH - Anodized champagne alum. SB - Anodized sand alum. (Prices to be agreed, Production delay 4/5 weeks)

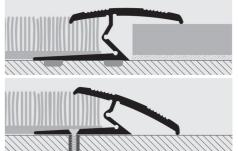
PROMOQUETTE GIN

FLOORS

ANODIZED GOLD, SILVER AND BRONZE ALUMINIUM WITH SELF-ADHESIVE AND PUNCHED



EXAMPLES AND INSTRUCTIONS FOR LAYING METHODS



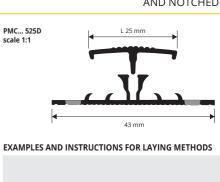
1. Cut the profile to the necessary length. 2. Fix the "PROMOQUETTE GIN" to the floor using screws/nails or two-sided adhesive tape. 3. Lay the required floor, inserting the carpeting, PVC, linoleum, ceramic tile or wood under the upper curved part. **4.** Apply pressure evenly on the edges of the profile until they close and secure the flooring on both sides.

PMC... 525D

scale 1:1

PROMOQUETTE


ANODIZED SILVER ALUMINIUM TOP AND NOTCHED BASE





1. Cut the profile to the necessary length. 2. Fix the punched/ notched base to the floor using screws/nails or two-sided adhesive tape. **3.** Lay the carpeting by gluing or holding under tension. **4.** With the help of a wooden tapping block and a hammer, apply pressure evenly over the whole of the top profile until it clicks into the base, thereby securing the carpeting on both sides.

PROMOQUETTE CLIP is an aluminum profile, which allows to combine two carpet in practical and fast way. The profile is composed by a base and a TOP serrated, thanks to its particular section, allows to cover and fix the edges of the carpet with the connection of the top to the base. **PROMOQUETTE CLIP** in anodized aluminum is suitable for closed environment is required where a good resistance to mechanical and chemical stresses.



ANODIZED SILVER ALUMINIUM thermo packed bar length 2.7 lm - pack. 20 Pcs - 54 lm

Article	Hmm	€/lm	€/Pc		
PMCAA 525D	5			*	



AA - Anodized silver alum.

🚼 = Production on demand with minimum quantity of 100 pcs. Production delay 4/5 weeks. Price to be agreed Prices are referred to whole packs, 10% increase for minimum orders of 10 Pcs, 20% increase for orders of less than 10 Pcs.

carpet gripper profiles