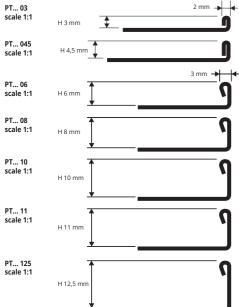
PROTERMINAL

POLISHED AND SATIN FINISH STAINLESS STEEL AISI 304/1.4301-V2A

PROTERMINAL is a L-shaped profile in polished and satin finish stainless steel AISI 304/1.4301-V2A that can be applied on external corners of coverings. It can be used to close the perimeter of coverings, like a connection profile between step tread and riser of stairs coated with ceramic and natural stone tiles, and also as separation profile for floor coverings. Its particular section and the availability in two different finishes make **PROTERMINAL** a much sought-after profile that allows a workmanlike application even in environments subject to high mechanical stresses.

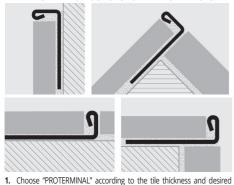






| Article | H mm | €/lm | €/Pc |
|----------|------|------|------|
| PTAC 03 | 3 | | |
| PTAC 045 | 4,5 | | |
| PTAC 06 | 6 | | |
| PTAC 08 | 8 | | |
| PTAC 10 | 10 | | |
| PTAC 11 | 11 | | |
| PTAC 125 | 12,5 | | |
| | | | |

EXAMPLES AND INSTRUCTIONS FOR LAYING METHODS



SATIN FINISH STAINLESS STEEL AISI 304/1.4301-V2A with protective film bar length 2,7 lm - pack. 40 Pcs - 108 lm - 10/10 mm

| Article | H mm | €/lm | €/Pc |
|-----------|------|------|------|
| PTACS 03 | 3 | | |
| PTACS 045 | 4,5 | | |
| PTACS 06 | 6 | | |
| PTACS 08 | 8 | | |
| PTACS 10 | 10 | | |
| PTACS 11 | 11 | | |
| PTACS 125 | 12,5 | | |
| | | | |

SUITABLE FOR USE IN CONTACT WITH FOODSTUFFS.

Curve version available

COLOURS

| AC - Polished stainless steel AISI | ACS - Satin finish stainless steel | |
|------------------------------------|------------------------------------|--|
| 304/1,4301-V2A | AISI 304/1.4301-V2A | |

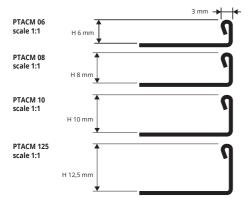
finish. 2. Cut "PROTERMINAL" to the desired length and apply the adhesive on the support where the profile will be laid. 3. Press the anchoring flange

of "PROTERMINAL" into the adhesive. **4.** Lay the tiles, aligning them with the profile leaving a 2 mm joint. Remove immediately all remains of adhesive from the surface of the profile. **5.** Fill the joints between the profile and the tiles with grout, in order to avoid water stagnation. Remove immediately all

PROTERMINAL

the remains of grout from the surface of the profile.

POLISHED STAINLESS STEEL AISI 316L/1.4404-V4A



1. Choose "PROTERMINAL" according to the tile thickness. 2. Cut "PROTERMINAL" to the desired length and apply the adhesive on the support where the profile will be laid. 3. Press the anchoring flange of "PROTERMINAL" into the adhesive. 4. Lay the tiles, aligning them with the profile leaving a 2 mm joint. Remove immediately all remains of adhesive from the surface of the profile, 5. Fill the joints between the profile and the tiles with grout, in order to avoid water stagnation. Remove immediately all the remains of grout from the surface of the profile.

PROTERMINAL is a L-shaped profile in polished stainless steel AISI 304/1.4301-V2A that can be applied on external corners of coverings. It can be used to close the perimeter of coverings, like a connection profile between step tread and riser of stairs coated with ceramic and natural stone tiles and also as separation profile for floor and wall coverings. Its particular section and the availability in two different finishes make **PROTERMINAL** a much sought-after profile that allows a workmanlike application even in environments subject to high mechanical and chemical stresses.



POLISHED STAINLESS ST. AISI 316/1.4404-V4A with protective film gth **2,7 lm** - pack. **40 Pcs - 108 lm - 10/10 mm**

| Article | H mm | €/lm | €/Pc |
|-----------|------|------|------|
| PTACM 06 | 6 | | |
| PTACM 08 | 8 | | |
| PTACM 10 | 10 | | |
| PTACM 125 | 12,5 | | |



COLOURS



SUITABLE FOR USE IN CONTACT WITH FOODSTUFFS.

